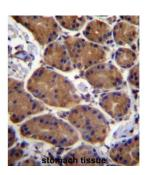

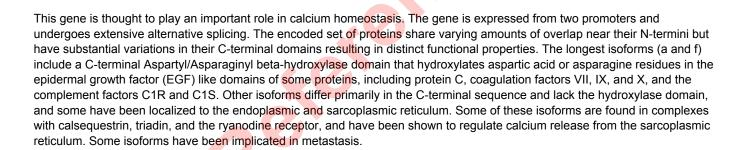


## Aspartate Beta Hydroxylase (ASPH) Antibody

Catalogue No.:abx027012







Target: Aspartate Beta Hydroxylase (ASPH)

Clonality: Polyclonal

Reactivity: Human

Tested Applications: ELISA, WB, IHC

Host: Rabbit

Recommended dilutions: WB: 1/1000, IHC-P: 1/10 - 1/50. Not tested in IHC-F. Optimal dilutions/concentrations should be

determined by the end user.

Conjugation: Unconjugated

Immunogen: KLH-conjugated synthetic peptide between 294-323 amino acids from the Central region of human

ASPH.

## **Datasheet**

Version: 3.0.0 Revision date: 31 May 2025



Isotype: IgG

Form: Liquid

**Purification:** Purified through a protein A column, followed by peptide affinity purification.

**Storage:** Aliquot and store at -20°C. Avoid repeated freeze/thaw cycles.

UniProt Primary AC: Q12797 (UniProt, ExPASy)

**KEGG:** hsa:444

String: <u>9606.ENSP00000368767</u>

Molecular Weight: Calculated MW: 85.9 kDa

**Buffer:** PBS containing 0.09% sodium azide.

Note: THIS PRODUCT IS FOR RESEARCH USE ONLY. NOT FOR USE IN DIAGNOSTIC,

THERAPEUTIC OR COSMETIC PROCEDURES. NOT FOR HUMAN OR ANIMAL

CONSUMPTION.

Website: www.abbexa.com · Email: info@abbexa.com