
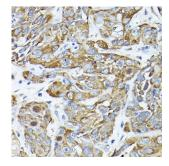


Coiled Coil And C2 Domain Containing 1A (CC2D1A) Antibody

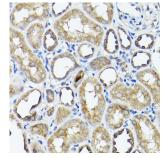
Catalogue No.:abx003634



Western blot analysis of various lysates using CC2D1A Antibody at 1/1000 dilution. Secondary antibody: HRP-conjugated Goat anti-Rabbit IgG (H+L) at 1/10000 dilution. Lysates/proteins: 25 µg per lane. Blocking buffer: 3% nonfat dry milk in TBST. Exposure time: 1s.



Immunohistochemistry analysis of paraffin-embedded Human esophageal cancer using CC2D1A Antibody at dilution of 1/200 (40x lens). High pressure antigen retrieval performed in 0.01 M Citrate buffer (pH 6.0) prior to IHC staining.



Immunohistochemistry analysis of paraffin-embedded Rat kidney using CC2D1A Antibody at dilution of 1/200 (40x lens). High pressure antigen retrieval performed in 0.01 M Citrate buffer (pH 6.0) prior to IHC staining.

CC2D1A Antibody is a Rabbit Polyclonal antibody against CC2D1A. This gene encodes a transcriptional repressor that binds to a conserved 14-bp 5'-repressor element and regulates expression of the 5-hydroxytryptamine (serotonin) receptor 1A gene in neuronal cells. The DNA binding and transcriptional repressor activities of the protein are inhibited by calcium. A mutation in this gene results in nonsyndromic mental retardation-3.

Target: Coiled Coil And C2 Domain Containing 1A (CC2D1A)

Clonality: Polyclonal

Reactivity: Human, Mouse, Rat

Tested Applications: ELISA, WB, IHC

Host: Rabbit

Recommended dilutions: ELISA: 1 μg/ml, WB: 1/1000 - 1/2000, IHC-P: 1/50 - 1/200. Not tested in IHC-F. Optimal

dilutions/concentrations should be determined by the end user.

Datasheet

Version: 3.0.0 Revision date: 22 Jun 2025



Conjugation: Unconjugated

Immunogen: Recombinant fusion protein containing a sequence corresponding to amino acids 1-150 of human

CC2D1A.

Isotype: IgG

Form: Liquid

Purification: Purified by affinity chromatography.

Storage: Aliquot and store at -20°C. Avoid repeated freeze/thaw cycles.

UniProt Primary AC: Q6P1N0 (UniProt, ExPASy)

Gene Symbol: CC2D1A

GeneID: <u>54862</u>

NCBI Accession: NP 060191.3

KEGG: hsa:54862

String: <u>9606.ENSP00000313601</u>

Molecular Weight: Calculated MW: 104 kDa

Observed MW: 131 kDa

Buffer: PBS, pH 7.3, containing 0.01% thimerosal, 50% glycerol.

Concentration: > 0.2 mg/ml

Note: THIS PRODUCT IS FOR RESEARCH USE ONLY. NOT FOR USE IN DIAGNOSTIC,

THERAPEUTIC OR COSMETIC PROCEDURES. NOT FOR HUMAN OR ANIMAL

CONSUMPTION.

Website: www.abbexa.com · Email: info@abbexa.com